



# **2024** LOOKBOOK





**INNOVATE.CREATE.REPEAT.** 

At CEF, we take great pride in producing makerspace, classroom and technology furniture that accommodates specific needs, and is built with quality and functionality in mind. We have a trained and dedicated team that carefully assembles all offered products while providing convenient lead times.

We are proud of our product line and the employees that make CEF a driven, genuine company. Our showroom and factory doors are always open for site visits, and we invite you to experience the success that is Custom Educational Furnishings.

# TABLE OF CONTENTS

#### CLASSROOM

ESTO Student Desk & Table Line	. 9
Limber	15
Chameleon Classroom System	. 16
Sit-to-Stand Teacher Desk	. 18
Creation Cube	. 19
Dry Erase Nesting Tables	.20
Collaboration Team Table	21
Standard Tilt Table	. 21

#### STORAGE

Hideaway Storage Tables	3
Hideaway Storage Carts	4
Hideaway Credenzas & Bookshelves24	4

#### MAKERSPACE

The ED Series	26
IDEA Island	29
Quad Pod	30
Stewart Storage Cart	31
Multi-Maker Series	32

#### **TABLES**

Height Adjustable Tilt Table	34
Brainstorm Workbench	35
BRS-Flex	36
Butcher Block Tech Table	38

#### CHARGING CARTS

Multi-Maker Charging Cart	39
---------------------------	----

#### 

# METRC

METRC Makerspace NC State University Product Pictured: Chameleon Classroom System

"CEF is always towards the top of our list when we are looking to specify furniture for school projects. Amazing representation, customer service, and absolutely fantastic quality and innovation with respect to the furniture they manufacture. Really fun company to do business with!"

-Scott, CEF Dealer

Appalachian State University Product Pictured: IDEA Island



Adobe Digital Studio Clemson University Product Pictured: ED 8

- CE

ADOBE DIGITAL STUDIO

0.4





# NEED IT QUICK?



#### The Creation Cube-30"H--Limit 6

Double-Sided/Open Face Shelves & Backpack hooks. Base Colors: Northsea Grey, Black, Folkstone Hex, and Grey. Top Choices of Square Butcher Block or Laminate Top in Round or Cloverleaf. Laminate Top Colors: Northsea Grey, Grey, and Dry Erase with black edge band. (no electrical) Magnets and 18" stools (based upon color availability)



#### The ED Original-36"H--Limit 3

Standard All-Inclusive ED Original Base Colors: Northsea Grey or Folkstone Hex. Top: Butcher Block or Laminate in Northsea Grey Magnets & 24" Stools Included (stool color based on availability)

#### The IDEA Island-34"H--Limit 3

Six or Eight Stool Package (Based on Color & Availability) Leg Color: Silver Top: Butcher Block or Laminate in Northsea Grey. Includes electrical





#### The ED8 36"H-Limit 3

Standard All-Inclusive ED8 Base Colors: Northsea Grey or Folkstone Hex. Top: Butcher Block or Laminate in Northsea Grey. Inlcudes electrical. Magnets and 24" Stools included (stool color based on availability)

#### ESTO Hourglass Desk--Limit 30

ESTO Hourglass Desk with integrated backpack hooks HPL Colors: Cenizo Cherry or Cotton Cloth Choose: HPL with T-Molding in any color or HPL on Baltic Birch Choose: With or Without Colored Casters (color based on availability) Choose: With or Without Gratnells Tray Height Adjustable Legs

#### The Stewart Storage Cart-Limit 5

Standard Black Laminate-Double Sided Storage Cart 10 Storage Bins (does not include lids or dividers) Peg Board Side with 10 hooks



ESTO Hourglass Table with integrated backpack hooks HPL Colors: Cenizo Cherry or Cotton Cloth Choose: HPL with T-Molding in any color or HPL on Baltic Birch Choose: With or Without Colored Casters (color based on availability) Height Adjustable Legs

ESTO Hourglass Table--Limit 8

#### The Multi-Maker Cart--Limit 5

Standard Pewter Laminate/Black Edge Two Internal Adjustable Shelves Front Locking Door Internal 6 outlet power strip



#### The Multi-Maker XL Cart--Limit 5




Standard Pewter Laminate/Black Edge Two Internal Adjustable Shelves Front Locking Door Internal 6 outlet power strip Peg board back with 10 hooks, built-in ventilation fan, keyboard & shelf pull-out.



# CLASSROOM



# HEIGHT ADJUSTABLE INDIVIDUAL STUDENT DESK



HEIGHT ADJUSTABLE TABLES



See pg.12

# 2 STUDENT TEAM TABLE



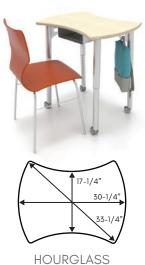
See pg.13

### INVERSE





# HEIGHT ADJUSTABLE INDIVIDUAL STUDENT DESK

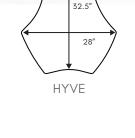


RECTANGLE

#### Book Box Options:



Metal Book Box 15.75"D x 10.25"W x 3"H (Internal)



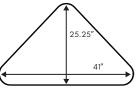
Gratnells Undermount

Pencil Drawer

15"D x 10.5"W x 2.75"H

(Internal)





TRIANGLE

Height Adjustable Legs: Glides: 21 "-32" Casters: 23"-34"

Casters: 23"-34" \*Casters not available on Hyve shape

#### Caster Options

All Glides All Casters Wheelbarrow Casters (2) \*2" all locking & swivel casters

### ESTO TOP OPTIONS

#### HIGH-PRESSURE LAMINATE WITH COLORED T-MOLDING

Integrated Backpack Hook Options:

All Legs with Integrated Backpack Hooks

No Legs with Integrated Backpack Hooks

One Leg with Integrated Backpack Hook

Our high-pressure laminate tops with a substrate of particle board core are offered in 12 colors of T-Molding and 14 colors of HPL allowing for pops of color in the classroom and endless color palette ideas. They feature an integrated X pattern support frame that

fits flush to the bottom of the desk and is secured alongside each leg assembly. This frame offers reinforced strength and quality and is pre-installed by CEF

to help save time on installation.



Integrated Steel Frame \*Only on HPL Tops with Colored T-molding

#### FENIX® INNOVATIVE MATERIALS ON BALTIC BIRCH

Award-winning Fenix offers premium smart innovative material. Fenix Innovative Surfacing is a soft to the touch, anti-fingerprint, ultra-matte surface. Its premium make up creates a surface that is highly resistant to scratches, abrasion, and repeated

cleaning. This smart material also boasts thermal healing of superficial micro-scratches.



Scan QR to watch!

#### HIGH-PRESSURE LAMINATE ON BALTIC BIRCH

Our high-pressure laminate tops with a substrate of Baltic Birch requires no T-molding or edge banding. The edge is exposed layers of wood that are sealed with a conversion varnish, providing a smooth durable satin finish, which offers beautiful aesthetics and a seamless edge around the desktop. Durability with texture that creates a warm environment.

\*Additional sizes available upon request and project size. Ask your CEF sales associate for more details.





# HEIGHT ADJUSTABLE TABLES





# 2 STUDENT TEAM TABLE



#### DIMENSIONS

Top Sizes- 30" x 60" & 30" x 72" Heights: 26"-Available on glides only 30"- Available on casters & glides

34"- Available on casters only

\*Height includes casters

### CUSTOMIZATION OPTIONS

FENIX Top Options:



ESTO High Pressure Laminate Top Options:



**OPTIONS:** 

Undermount Electrical Modesty Panel Cable Management Tray 3" All Locking & Swivel Casters Book Boxes

\* Additional sizes available upon request and project size. Ask your CEF sales associate for more details.

Book Box Options:

Gratnells Undermount Pencil Drawer 15"D x 10.5"W x 2.75"H (Internal)

Metal Book Box 15.75"D x 10.25"W x 3"H (Internal)





Scan QR to learn more!

### INVERSE



#### OPTIONS

DIMENSIONS

Internal Depth - 17" Internal Width - 26"

Cabinets:

Undermount Electrical Cabinet Doors With or Without Locks Colored Pegboard

Magnetic Dry Erase Board (only available on 42" H) Magnetic Mounted Stools

TOP OFFERINGS Wave or Rectangle Shape HPL with Colored T-Molding HPL on Baltic Birch Fenix on Baltic Birch

#### BASE OFFERINGS

All Bins Split Shelves Full Cabinet Shelf Half Bins Half Shelves Cubby Pod with Bins & Backpack Hooks

Internal Heights: 25", 29" & 37"

Top Sizes- 30" x 50" & 30" x 60"

Table Heights - 30", 34" & 42"

### CUSTOMIZATION OPTIONS

ESTO High Pressure Laminate Top Options:

Standard Laminate Options For Table Base:

#### FENIX Top Options:

NEW!

NEW!



ESTO T-Molding Options:



# Limber

This innovative offering can seat up to 6 students from 3<sup>rd</sup> grade through University. Limber covers all the bases. It's mobile, fits through doorways, has a seamless tilting top, as well as a sit-to-stand pneumatic base, and plenty of storage!



#### STANDARD

1" Tough Top HPL Dry Erase Top 18 Laminate choices 8 Storage Bins Sit-to-Stand Tilt Table Top Height Adjustable Center Shelf

#### OPTIONS

Flush Mount Electrical Locking Cabinet Doors Lids for Storage Bins Colored Pegboard

#### DIMENSIONS

Table Top - 41.5"W x 73.875"L Base - 54" x 22"

Base (caster to caster) - 61.5" x 33" Center Cabinet (Internal)

Cabinet width - 25.5"

Cabinet depth - 20.5"

Cabinet height - 20.5"

#### Side Cabinets (Internal)

Side Cabinet width - 12.5" Side Cabinet depth - 17.5"

Side Cabinet height - 20.5"

#### Sit to Stand Heights

Height (Table Top Flat) - 30" - 48" Height (Table Top Tilted) - 61" - 78.5"

#### Base Laminate Colors:



Scan to see

it in action!

#### TOUGH TOP

Tough Top is a 1" composite wood substrate that is anti-microbial and powder coated to create a seamless finish that covers the entire surface including edges and undersides. There are simply no cracks and crevices where germs and bacteria can accumulate, making it ideal for the classroom.

\*Magnetic mount

not available

#### Ask about other color options! Tough Top Options:



Tilts at any height Double-sided storage Instant sit-to-stand transition Fits through standard 36" doorways

NEW! NEW!



### **CUSTOM BUILD YOUR CHAMELEON CLASSROOM**

The most versatile classroom system yet! Customize your seating or storage by choosing a base from various pod configurations, heights, and table top sizes!

**STEP 1:** Choose Frame Size 3 Pod Base 2 Pod Base

#### **STEP 2:** Choose Pod Types, Height, & Color

#### Available in 26", 29", 34", & 42" Heights













Shelves with a Door



WATCH IT

IN ACTION

POD DIMENSIONS

24″W × 19″D × 21 ″H	
24"W x 19"D x 29"H	
24″W x 19″D x 37″H	

**STEP 3:** 

Choose Top Size & Type

#### Split Cabinet Shelves with a Door

#### Full Cabinet Shelves

Cubby	y Po
with	Bins

Cubby Pod with Bins & a Door

30" x 74"

2-Pod ADA, 3-Pod

Seats 3-6









Flush Mount

Insel







#### Top Surface Options:



30" x 50"

2-Pod

Seats 2-4

Butcher Block UV Coated Anti-Microbial



High Pressure





Dry Erase

40" x 70"

2-Pod

Seats up to 6



Resistant

40" x 94"

3-Pod

Seats up to 8



Food Grade



#### **STANDARD**

3" All Locking & Swivel Casters 1.5" Solid Maple UV Coated Butcher Block Top Heights Available: 26", 29", 34", 42"

#### **OPTIONS**

Locking Doors Backpack Hooks High Pressure Laminate Top Food Grade Stainless Steel Top Dry Erase Marker Board Top Chemical Resistant Top Under Mount Electrical (2 AC/2USB) Magnetic Mount Seating Packages: 2 - 8 Stools Depending on Top Size Colored Pegboard Magnetic Dry Erase Board (only available on 42"H)

### A FORM FOR EVERY FUNCTION

#### 2 - 3 STUDENT DESK

COMPUTER GAMING



Shown in North Sea Grey Overhang at 34" Height for ADA Compliance



MAKER TABLES



26″ 3 Pod Frame- 40 x 94 Top Shown in Black



42″ 2 Pod Frame- 40 x 70 Top Shown in Liquid Glass with 30" Silver Stools







CUSTOM STORAGE





Pneumatic base allows for an instant transition from a sitting to standing position! Can also be ordered separately - podium only or sit-to-stand desk only.

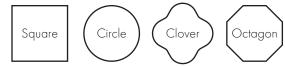




# CREATION CUBE

This adorable 4 seater has a small foot print and is offered with four top shapes to choose from! The double-sided base ships standard with backpack hooks & shelves.

Choose your top shape:







QUICK SHIP AVAILABLE

#### STANDARD

30" or 34" Height 18 Base Laminate Choices Open Face-Double Sided Storage Internal Backpack Hooks (4 per table) Shelves (4 per table)

#### OPTIONS

1" Tough Top Butcher Block Top (Square shape only) Double Doors (Locking available) Colored Peg Board Flush Mount Electrical (2USB/2AC) Under Mount Electrical (2USB/2AC) Magnetic Mounted Stool Package (18" or 24" height)

Available in 30" & 34" Heights





#### DIMENSIONS

Depth per side - 12" (with doors 11") Internal width - 22" Internal height on 30" base - 22.5" Internal height on 34" base - 26.5" Cabinet width - 24" Base width - 24" Base width - 30" Top width - 48" Heights - 30" & 34" Each cloverleaf is 24" wide Shelves - 11" deep & 12" wide Top overhang - 11.75"

#### HPL Top Laminate Options:







Black Edge Banding 23"-34" Adjustable Legs Hourglass or Triangle Shapes

#### OPTIONS

3" All Locking & Swivel Casters Colored Edge Banding Colored Casters Backpack Hooks

#### DIMENSIONS

Triangle: 30" x 36" Hourglass: 35" x 45" Triangle XL: 47" x 39" Hourglass XL: 59" x 45" Height Adjustable Legs: 23"-34"





n all of my years of teaching I have never had one piece of furniture change the dynamic of my classroom like this table. I absolutely love it! - Sharon, NC Teacher

### COLLABORATION TEAM TABLE HEIGHT ADJUSTABLE

L

#### STANDARD

24"-36" Adjustable Legs Dry Erase or Laminate Surface Black Edge Banding

#### OPTIONS

3" All Locking & Swivel Casters
Colored Edge Banding
Pneumatic Sit-to-Stand Base: 30"-49"
1 or 2 Flush Mount Electrical (2 AC/2 USB)
Storage Bins, Lids, & Dividers



#### DIMENSIONS

Height Adjustable Legs: 24" - 36" Table Width: 36" Table Lengths: 48", 60", or 72"

Edge Banding Options:

Red	Yellow	Orange	Royal Blue
Sky Blue	Lime Green	Grey	Purple

HPL Top Laminate Options:

# STANDARD TILT TABLE

Engaging tilt table for hands-on, interactive learning!

#### STANDARD

1" Dry Erase Surface Tilting Base Mechanism All-Locking, Swivel Casters

#### AVAILABLE SIZES

30"W × 48"L × 29"H 30"W × 60"L × 29"H 30"W × 72"L × 29"H



Standard edging is Black. Available in 8 different edge banding colors.







# HIDEAWAY STORAGE TABLES



AVAILABLE HEIGHTS 26", 29", 34", 42"







#### **OPTIONS**

1.5" UV Coated Butcher Block Top 1" Tough Top Double Locking Doors Storage bins (lids & inserts available) Under Mount Electrical (2USB/2AC) Magnetic Mounted Stool Package **Backpack Hooks** Colored Peg Board Magnetic Dry Erase Board (only available on 42" H)

#### DOUBLE-SIDED DIMENSIONS

Top - 49" x 60" Overhang - 11.63" (front/back) Overhang - 10.75" (sides) Seating for 6

#### BASE:

28"W x 37"D x 23"H - 12 Storage Trays 28"W x 37"D x 31"H -20 Storage Trays 28"W x 37"D x 39"H -24 Storage Trays Split shelves - 12.5" wide, 17" deep Internal height on 26" base - 17" Internal height on 34" base - 25" Internal height on 42" base - 33"

3" Heavy Duty Casters

#### Tough Top Options:



#### HPL Top Laminate Options:



Base Laminate Colors:





#### SINGLE-SIDED DIMENSIONS

Top - 49" x 40"

Overhang - 10.5" (front/back) Overhang - 10.25" (sides) Seating for 4

#### BASE:

28"W x 18"D x 23"H - 6 Storage Trays 28"W x 18"D x 31"H - 10 Storage Trays 28"W x 18"D x 39"H - 12 Storage Trays Split shelves - 12.5" wide, 17" deep Internal height on 26" base - 17" Internal height on 34" base - 25" Internal height on 42" base - 33" 3" Heavy Duty Casters

# HIDEAWAY STORAGE CARTS & CREDENZAS

Fully customizable mobile storage! Order with storage bins, shelves, or a combination of both. Available in our 18 base laminate options.

#### SINGLE & DOUBLE-SIDED CARTS











#### SINGLE-SIDED DIMENSIONS

28"W x 18"D x 23"H -6 Storage Trays 28"W x 18"D x 31"H - 10 Storage Trays 28"W x 18"D x 39"H - 12 Storage Trays 3" Heavy Duty Casters Optional Double Locking Doors Optional 1.5" Butcher Block Top Optional Lid & Inserts available Optional Pegboard

#### **STORAGE CREDENZAS**

Mobile storage credenzas, custom built with shelves, bins, or both!

#### CREDENZA DIMENSIONS:

Available Heights: 31", 39" Available Lengths: 48", 55" Internal Height on 39"H (per pod) - 33" Internal Height on 31"H (per pod) - 25" Internal Width on 48"L (per pod) - 22" Internal Width on 55"L (per pod) - 26" Internal Depth: 17" 3" Heavy Duty Casters Optional Backpack Hooks Optional Locking Doors Optional Lids & Inserts Available Optional Pegboard Optional Magnetic Dry Erase Board (only available on 39"H)

#### DOUBLE-SIDED DIMENSIONS

28"W x 37"D x 23"H - 12 Storage Trays 28"W x 37"D x 31"H -20 Storage Trays 28"W x 37"D x 39"H -24 Storage Trays 3" Heavy Duty Casters Optional Double Locking Doors Optional 1.5" Butcher Block Top Optional Lid & Inserts available Optional Pegboard



**AVAILABLE HEIGHTS** 23", 31", 39"







Double-Sided 58" Cart Available!

\*Pegboard Optional

28"W x 18.5"D x 58"H - Overall
26"W x 17"D x 52"H - Internal
22 Storage Trays
Height Adjustable Split Shelves
3" Heavy Duty Casters
Optional Double Locking Doors
Optional Pegboard
Optional Magnetic Dry Erase Board

58" HIDEAWAY STORAGE CART 58" DOUBLE-SIDED DIMENSIONS

56"W x 37"D x 58"H - Overall 52"W x 34"D x 52"H - Internal 44 Storage Trays Height Adjustable Split Shelves 3" Heavy Duty Casters Optional Double Locking Doors Optional Pegboard Optional Magnetic Dry Erase Board





#### **HIDEAWAY BOOKSHELF**



#### **BOOKSHELF DIMENSIONS:**

55"W x 19"D x 46"H - Overall Top Internal Shelf Depth: 10" Middle Internal Shelf Depth: 12" Bottom Internal Shelf Depth: 17.75" Internal Height (total): 40" Internal Width (per side): 26" 3" Heavy Duty Casters

# MAKERSPACE



# THE ED TABLE SERIES



# ED Original





**ALL INCLUSIVE** - Introduced in 2017, CEF's award-winning Original ED Table quickly became sought after by schools across America for designs in classrooms, makerspaces, studios, and more, with two other popular iterations following soon after. This ground-breaking line of tables was designed with maximum efficiency for custodial staff, teachers, and students alike. Featuring mobility, ample storage, and integrated electrical, this table has everything you need - and it all comes standard for one all inclusive price.



Available in 36" & 42" heights

Schools are fortunate to have such a thoughtful and detailed furniture manufacturer for all types of learning spaces in CEF. High quality products and they have a great team to work with! - Crimson, CEF Dealer



# ED SERIES OVERVIEW









	ED O	riginal	ED	8	ED De	ouble
Height	36″	42″	36″	42″	36″	42″
Seating/Stools	6 (24″)	6 (30″)	8 (24")	8 (30″)	6 (24″)	6 (30″)
Grade Level	3 <sup>rd</sup> - University	6 <sup>th</sup> - University	3 <sup>rd</sup> - University	6 <sup>th</sup> - University	3 <sup>rd</sup> - University	6 <sup>th</sup> - University
Storage Bins	6	8	6	8	12	16
Electrical	2 AC, 2 USB	2 AC, 2 USB	2 AC, 2 USB 1 HDMI, 1 VGA	2 AC, 2 USB 1 HDMI, 1 VGA	2 AC, 2 USB	2 AC, 2 USB
Trash Cans	(2) 16 Ga <b>ll</b> on Bins	(2) 16 Ga <b>ll</b> on Bins	N/A	N/A	N/A	N/A
Storage Shelves	6	8	6	8	12	16
Top Dimensions	48"W x 84"L	48"W×84"L	48"W x 84"L	48"W x 84"L	48"W x 84"L	48"W × 84"L
Center Storage	23″W x 33″L x 26″H	23″W × 33″L × 33″H	23″W x 39″L x 26″H	23″W x 39″L x 33″H	23″W x 39″L x 26″H	23″W × 39″L × 33″H



Teal Blue

Yellow

Royal Blue

Green

Red

Orange







#### **STANDARD**

30", 34", or 42" Height Colored Legs 48"W x 84"L Table Surface Cable Management (Spine + All 4 Legs) 5" Heavy Duty All Locking & Swivel Casters 1.5" UV Coated Solid Maple Butcher Block Top (Anti-Microbial/Stain & Chemical Resistant)

#### Anti-Microbial UV Coated Top

#### OPTIONS

Backpack Hooks Robotics Bumper Kit Ping Pong Kit Dual Dock Electrical Station (4AC, 4USB, 1HDMI, 1VGA) Magnetic Mounted Stool Package: seating for 6 or 8 (18", 24", or 30" height)

Top Surface Options:













# **ROBOTICS BUMPER KIT**

The Robotics Bumper Kit allows you to quickly and easily dual-purpose any ED Table, IDEA Island, and select Brainstorm Workbenches! Just 10 pieces that can be put together in minutes - no tools necessary!

10 Piece Kit Includes:4 Metal Corners4 Polycarbonate Sides2 Side Support Clamps

Fits Table Top Sizes: 48" × 84" 42" × 72" 42" × 84"

See Brainstorm Workbench on pg. 35

**NEW!** Removable Ping-Pong Kit Clear Acrylic Panel • 2 Side Clamps





#### **STANDARD**

34" Height 48" x 48" Table Surface 18 Base Laminate Options 5" Heavy Duty All Locking & Swivel Casters 1.5" UV Coated Solid Maple Butcher Block Top (Anti-Microbial/Stain & Chemical Resistant)

#### **OPTIONS**

1" Anti-microbial Tough Top Flush Mount Electrical (2AC/2USB) Divider Inserts for Storage Bins Storage Bins & Lids Backpack Hooks Colored Peg Board

Customize your Quad Pod by choosing your pods. Mix and match, or all the same - your choice! \*Only one trash bin pod quadrant per Quad Pod

Anti-Microbial UV Coated Top

> Pairs great with our 24" Stools (Magnetic Mount Not Available)

THE QUAD POD

CREATE YOUR SPACE

Maker Table with Customizable Pods

> Shown in Paintscrape Steel with 24" Black Metal Stools

D

2 Internal Height Adjustable Shelves

Front Door Base Laminate Colors:

A

2 Internal Height

Adjustable Shelves

2 Internal Height Adjustable Shelves Open Face

B

Trash Bin with Front Door Trash Grommet in Butcher Block Top

3 Storage Bins & Lids

NEW! NEW!







#### 5 Storage Bins Per Side:

Storage Bin Dividers





#### QUICK SHIP AVAILABLE

#### STANDARD

10 Storage Bins 5" Heavy Duty All Locking & Swivel Casters Peg Board Side with Pack of 10 Hooks

#### DIMENSIONS

19"W × 25.5"D × 31"H Peg Board: 24" × 24"

#### BIN DIMENSIONS:

Outer: 3.5"H x 10.875"W x 16.5"L Inner: 3"H x 9.25"W x 14.875"L

### OPTIONS

Lids for Each Storage Bin Bin Dividers to Create Custom Storage Additional Pegboard & Hooks for Other Side

#### DESIGNED BY STUDENTS

Meet Thomas, John, and Gabe! They are from Stewart Middle Magnet School in Tampa, FL and are the proud designers of the Stewart Storage Cart. The boys won a CEF design challenge through their maker space club and CEF manufactures their design.





#### STANDARD

Pewter Laminate Color Locking Front Door Internal 6 Outlet Power Strip 3" All Locking & Swivel Casters 12 Year Warranty - Cart/Craftsmanship 3 Year Warranty on Electrical Components

# MULTI-MAKER XL

See pg. 39 for charging unit details



#### DIMENSIONS

External: 26"W x 21 "D x 39"H Internal: 19.5"W x 15"D x 35"H Side Folding Shelf: 16" x 16"

# MULTI-MAKER CART

#### OPTIONS

18 Base Laminate Colors School or Company Logo Side-folding Shelf High - Left or Right Side-folding Shelf Low - Left or Right Pullout Shelf on Glides Inside Pullout Shelf Load Rating is 75lbs Removable Charging Caddy Upgrade to 5" Wheels Upgrade to 6" Soft Balloon Wheels Colored Pegboard



#### STANDARD

Pewter Laminate Color Locking Front Doors Pullout Shelf Pullout Shelf Load Rating is 100lbs Pullout Keyboard Tray 3" All Locking & Swivel Casters Ventilation Fan & Gaps Peg Board Back for Additional Storage Internal 6 Outlet Power Strip w/ 20' Cord

#### OPTIONS

Storage Bins Adjustable Shelf Side-folding Shelf Upgrade to 5" Heavy Duty Casters

#### DIMENSIONS

External: 36"W x 29"D x 41 "H Internal: 26.5"W x 19.5"D x 35"H Top Surface: 36"W x 26"D Peg Board: 24" x 24" Pullout Shelf: 25.5"W x 18"D Side Folding Shelf: 16" x 16" External Width w/ Shelves Up: 60"

# TABLES



# The HATT Height adjustable tilt table







Instantly and effortlessly raise, lower, or tilt with levers





AVAILABLE IN 3 SIZES: 30" × 60" 36" × 48" 36" × 72" Now available with Tough Top





#### STANDARD

Quiet Pneumatic Lifting Mechanism Available in 6 Marker Board Colors

#### DIMENSIONS

Lowest Sitting Height: 29"

Highest Standing Point (Not tilted): 47"

Lowest Tilted Height (Floor to top of table): 47"

Highest Tilted Height (Floor to top of table): 65"

Optional Casters - Add 3" to all above heights

Perfect for Corporate, Healthcare, & Educational Instruction at all age levels!

#### HATT Table Marker Board Options:









Brainstorm Workbench











#### STANDARD

1.5" UV Coated Solid Maple Butcher Block Top (Anti-Microbial/Stain & Chemical Resistant)
Full Square Steel Frame
Colored Legs
Four Post Leg Design
Corner Gussets for Added Support
3" Heavy Duty All Locking & Swivel Casters

#### OPTIONS

Chemical Resistant Phenolic Core Top High Pressure Laminate Top Under Mount Electrical (2USB/2AC) Backpack Hooks Glides for Legs Magnetic Mounted Stool Package Robotics Bumper Kit (only on 42"x72" & 42"x84")

### DIMENSIONS 48 DIFF

#### **48 DIFFERENT SIZES AVAILABLE!**

#### AVAILABLE HEIGHTS: 26", 30", 34", 42"

4 heights in the following dimensions: (34" height is ADA Compliant)

24"W x 60"D	30"W × 60"D	36"W x 60"D	42″W x 60″D
24"W x 72"D	30"W x 72"D	36"W x 72"D	42"W x 72"D
24"W x 84"D	30"W x 84"D	36"W x 84"D	42"W × 84"D

#### Leg & Robotics Bumper Kit Color Options:



# BRS-Flex

Introducing the BRS-Flex - A new height adjustable leg for our popular Brainstorm Workbench tables. Now available in black or silver legs in 8 sizes!



2" Square tubing frame and legs Legs with integrated angle supports



#### STANDARD

Glides 1.5" UV Coated Solid Maple Butcher Block Top (Anti-Microbial/Stain Resistant) Full Square Steel Frame Four Post Leg Design Corner Gussets for Added Support Height Adjustable Silver or Black Legs

#### OPTIONS

3" Heavy Duty All Locking & Swivel Casters Chemical Resistant Phenolic Core Top High Pressure Laminate Top Under Mount Electrical (2USB/2AC) Backpack Hooks Magnetic Mounted Stool Package Robotics Bumper Kit (only on 42"x72")



#### Tops in the following dimensions:

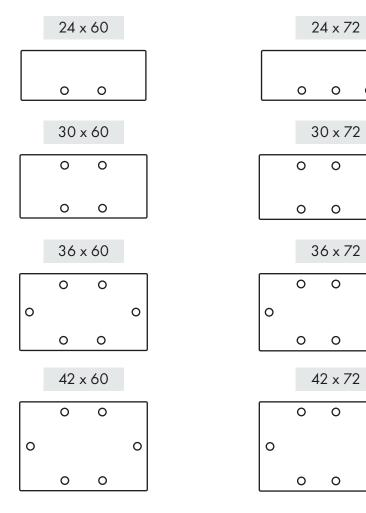
24"W × 60"D	30"W × 60"D	36"W x 60"D	42"W x 60"D
24"W x 72"D	30"W x 72"D	36"W x 72"D	42"W x 72"D

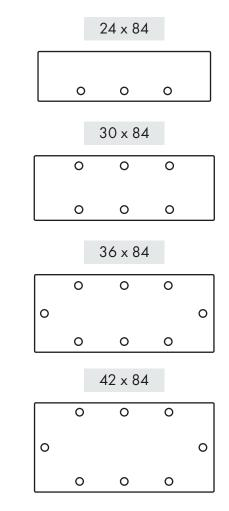


The following is a diagram of the magnet assembly placement for each of our Brainstorm Workbench and BRS-Flex table top sizes.

#### BRAINSTORM WORKBENCH & BRS-FLEX

#### BRAINSTORM WORKBENCH ONLY







# CHARGING CARTS

### THE MULTI-MAKER CHARGING CART

Versatile. Recyclable. Re-purpose.

Convert our Multi-Maker Cart into the perfect charging cart with removable charging boxes that house devices in 10, 15, & 18 slot increments. Add two boxes to double the amount of devices!

Charging boxes offer adjustable slot dividers & internal electrical which also includes storage for all charging cords to create an organized system for your devices.

#### STANDARD:

Multi-Maker Shell in Pewter Finish Heavy Duty 3" All-Locking/Swivel Casters Front Locking Door Ventilation Gaps Top Grommet for Laptop Workspace One Internal Mounted Shelf



#### **OPTIONS:**

Choice of 10, 15, or 18 Slot Charging Boxes Clever Current Charging System (Intelligent Charging) Pullout Shelf on Heavy Duty Glides Side Folding Shelf or Shelves School or Company Logo 5" or 6" Casters 6 Outlet Power Strip





# **OPTIONS & UPGRADES**















Ping Pong Kit

Options:

Colored Pegboard

Robotics Bumper Kit

Storage Bin Dividers

Backpack Hooks

EC

Magnetic Dry Erase Board







Butcher Block UV Coated Anti-Microbial


Food Grade Stainless Steel



Laminate Marker Board




Resistant



Tough Top

Table Name:	Maple Butcher Block	Walnut Butcher Block	Mixed Butcher Block	Food Grade Stainless Steel	High Pressure Laminate	Dry Erase Marker Board	Chemical Resistant	Tough Top
BB Tech Table	×	×	×					
Brainstorm Workbench	×				×		×	
Chameleon	×	×	×	×	×	×	×	
Collaboration Table					×	×		
Creation Cube	×				×	×	×	×
ED Tables	×	×	×	×	×	×	×	×
HATT Table						×		×
Hideaway Tables	×				×		×	×
IDEA Island	×	×	×	×	×	×	×	×
Nesting Tables						×		
Limber						×		×
Quad Pod	×				×	×	×	×



# COLORS & FINISHES

Laminate colors:



IDEA Island Legs, Brainstorm Legs, & Robotics Bumper Kit Color Options:

HATT Table Marker Board Options:

Edge Banding Options: (Creation Cube, Collab Tables)

Silver	Blue	Purple	Fossil	Oyster	White	Red	Yellow	Orange	Royal Blue
Red	Orange	Black	Liquid Glass	Fog	Just Rose	Sky Blue	Lime Green	Grey	Purple

### Metal Stools Not Sold Individually - Must Accompany CEF Product



18" Metal Stool Colors:



24" & 30" High Back Stool Colors: \*Not Compatible With Magnetic Mount\*



#### Table Height & Accompanying Stool Size

Stool Size	Table Height
18″	26", 29", 30"
24"	34" , 36"
30″	42"

#### 24" & 30" Metal Stool Colors:

### HPL Top Options:



Tough Top Options:



ESTO High Pressure Laminate Options:

### Butcher Block Options:



Cotton Cloth	Cascara Teakwood	Glass Cloth	Woolen Cloth	Tailored Linen	Folkstone Hex	White Washed Birchply
Cenizo Cherry	Danish Maple	Waxed Maple	Chambray Fabric	Sheer Fabric	Oyster Grey	White Drops

### ESTO & Nesting Table T-Molding Options:

### FENIX Top Options:

Purple	Royal Blue	Orange	Putty	Charcoal	Liquid Glass	Blu Shaba	Viola Orissa	Verde Kitami
Platinum	Red	Smoke	Banana Yellow	Lime Green	Sky Blue	Beige Arizona	Grigio Aragona	Grigio Efeso

## ESTO & Nesting Table Caster Options:





### **GENERAL INFORMATION & TERMS OF USE**

#### BECOME A DEALER:

CEF does not sell direct to schools, so we are always looking to partner with dealers who value a genuine relationship and want to add our innovative products to their offerings. To become a dealer, please call us at I-800-255-9189.

#### PRICING & TERMS:

CEF makes every effort to give our dealers advance notice on any price changes. However, prices could be subject to change without notice. Freight is calculated upon request for quote and honored for 30 days from the date the quote is created. Our credit terms for invoice amounts are NET 30. Invoices are generated on the same day that product is shipped out. New customers who have not submitted proper credit references will be required to pay before product is shipped. CEF accepts Visa, MasterCard and American Express.

#### PURCHASE ORDERS

Please send purchase orders to cef@cefinc.com. Please include quantity, part number, description, color selections for all products, ship-to address along with consignee name and phone number.

#### FREIGHT:

All pricing reflects FOB Taylorsville, NC-28681. Although we take every precaution to avoid shipping damages, unfortunately damages still take place. It is important that our freight damage guidelines are followed in order to have the best possible outcome. Failure to follow these guidelines could result in additional costs to our dealers or end users. Packages MUST be inspected carefully & thoroughly by the consignee. If there is any damage or question of damage, the consignee must ask the delivery driver to remove the packaging and inspect the product before leaving. The consignee should request the delivering carrier to record on the delivery receipt any damages to product or packaging at the time of delivery.

Additionally, any shortages should be noted on the delivery receipt. If further damage is found after delivery, the delivering carrier must be notified at once of concealed damage and there should be an immediate inspection by the delivering carrier. Cartons must be held by the consignee for carrier inspection, which expires after 15 days. CEF will assist to obtain claim settlement, but the consignee must take the necessary steps to obtain proof of loss and damages. NOTE: Carriers are not responsible for damage or shortage after the delivery receipt is signed without a damage or shortage notification! If a customer selects a freight carrier, the customer is responsible for any freight damage claims.

#### **RETURNS:**

Returns must be requested and authorized within 7 business days and are subject to a 25% restocking fee plus return carrier fees. Custom products are not eligible for return under any circumstances. Item(s) must be undamaged and in their original state.

#### LEAD TIMES:

CEF strives to exceed customer expectations where lead times are concerned. All of our product is made to order, and hand-assembled by our talented manufacturing team.

Off-peak season (November-April) 4-6 weeks or less

Peak season (May-October) 8-10 weeks or less

A shipping date will be assigned within 2 business days upon receipt of order. Every effort will be put forth to meet the assigned shipping date. However, there are occasional unforeseen events that can delay shipments. As a result, CEF will not pay for split shipments.

#### WARRANTY:

At the discretion of CEF, we ensure to replace or repair product which proves to be defective in original workmanship or manufacturing in which becomes evident within the first 12 years from the date of purchase. In order for CEF to honor this warranty, all products must be housed in an environment of controlled temperature and humidity, and the proper guidelines must be followed for care and cleaning.

#### EXCEPTIONS:

Treated Butcher Block and Tough Tops- 5 years. Untreated Butcher Block Tops – 1 Year Casters (Charging Carts, STEM Carts, Tables) - 5 years Metal Stools - 5 years Electrical components on all furniture & charging carts - 3 years limited lifetime\* Dry Erase/Marker board Surface Laminate - 1 year Articulating, Fixed or Clamp-on Mounted Monitor Arms - 1 year Locks - 1 year Pneumatic Sit to Stand Height Adjustable Base - 1 year Glass Tabletops - 1 year

#### **EXCLUSIONS:**

CEF warranty does not apply to: Product that has not been properly cared for per care & use instructions. Normal wear and tear. Abnormal or abusive use of product. Transit damage caused by freight carriers other than CEF truck and trailer. Please see separate guideline around freight damages. Modifications to product that are not approved by CEF engineering. Products that were not assembled properly, used, or maintained in accordance with product instructions and care guidelines.

\* Limited lifetime; provided by the surge protector manufacturer. Surge protectors are designed to sacrifice themselves in order to save equipment connected to them in the event of a power surge. Consequently, a surge protector that has experienced a surge and no longer conducts A/C power has performed its duty protecting connected equipment.

Custom Educational Furnishings 2696 NC Hwy 16 S Taylorsville, NC 28681 www.cefinc.com • 1-800-255-9189

